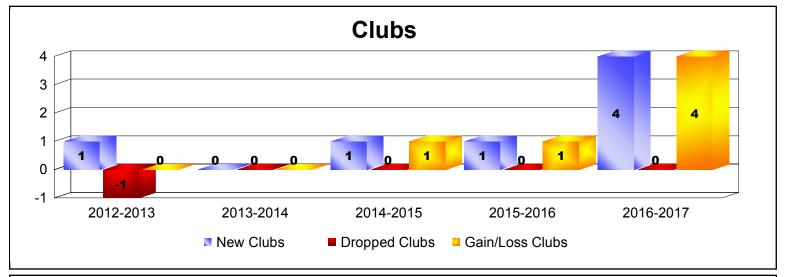
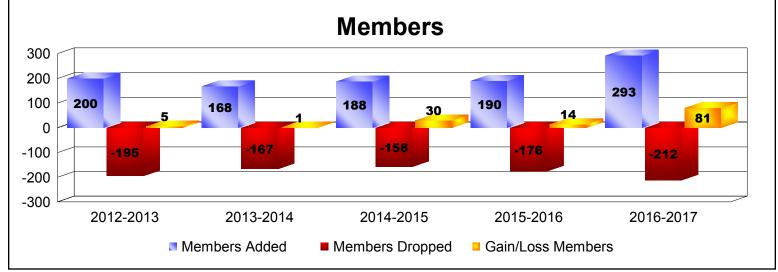
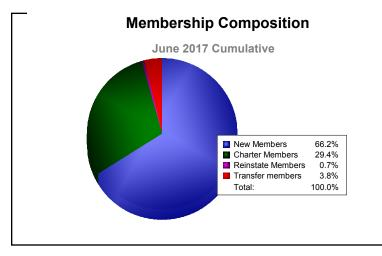
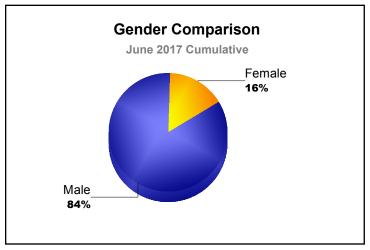
District 111MN As of June 2017 Cumulative

Year	New Clubs	Dropped Clubs	Gain/ Loss Clubs	New Members	Charter Members	Reinstate Members	Transfer Members	Total Member Added	Total Members Dropped	Gain/ Loss Members
2012-2013	1	-1	0	160	27	3	10	200	-195	5
2013-2014	0	0	0	155	0	5	8	168	-167	1
2014-2015	1	0	1	146	27	0	15	188	-158	30
2015-2016	1	0	1	161	23	1	5	190	-176	14
2016-2017	4	0	4	194	86	2	11	293	-212	81
Average	1	0	1	163	33	2	10	208	-182	26









MBR0065 Page 1 of 1 7/21/2017 12:49:41PM